

# **Scott Kepler**Principal Broker, Mortgage Approval Group, LLC NMLS 833792 Company NMLS# 1742769 2918 Busch Lake Blvd, Suite A Tampa, FL 33614

Office: 813.444.8537 Mobile: 813.565.0884 Fax: 813.200.1116 scott@scottkepler.com View My Website

## Rates Bounce Higher as Inflation Data Throws a Wrench in The Outlook

Inflation is the biggest problem for interest rates these days and this week brought two reports that pushed rates higher. Both are released by the Bureau of Labor Statistics and both pointed toward higher inflation in different ways.

The Consumer Price Index (CPI), the first of the two reports, is a well-known source of drama for financial markets in the past few years. Rates are so sensitive to CPI these days that it only took a small deviation from expectations to push mortgage rates to the highest levels in 2 months.

The other report is the Producer Price Index (PPI). Despite being released by the same agency, this report hasn't had remotely as much of an impact over the past few years. That began to change in late 2023 as PPI surged sharply lower, helping to build a case for inflation calming down.

This week's release was the latest example of PPI getting the market's attention, but not because it built a case for lower inflation. In fact, it added a bit of insult to the already large injury done by CPI 3 days earlier.

The following chart shows the most important component of each of the two reports: the month over month "core" reading. Markets react more to core inflation because it is less prone to temporary distortions caused by food and energy prices. Note that core PPI is still significantly more volatile than core CPI.

### National Average Mortgage Rates



	Rate	Change	Points
Mortgage News I	Daily		
30 Yr. Fixed	7.09%	+0.07	0.00
15 Yr. Fixed	6.56%	+0.03	0.00
30 Yr. FHA	6.62%	+0.07	0.00
30 Yr. Jumbo	7.35%	+0.04	0.00
5/1 ARM	7.30%	+0.06	0.00
Freddie Mac			
30 Yr. Fixed	7.02%	-0.42	0.00
15 Yr. Fixed	6.28%	-0.48	0.00
Rates as of: 5/17			

#### Market Data

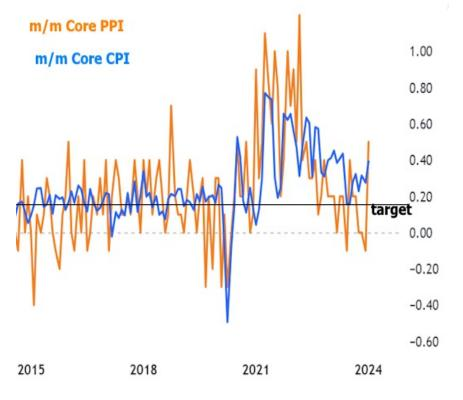
	Price / Yield	Change
MBS UMBS 6.0	100.40	-0.15
MBS GNMA 6.0	100.78	+0.04
10 YR Treasury	4.4223	+0.0454
30 YR Treasury	4.5610	+0.0549
Pricing as of: 5/17 5:59PM EST		

#### **Recent Housing Data**

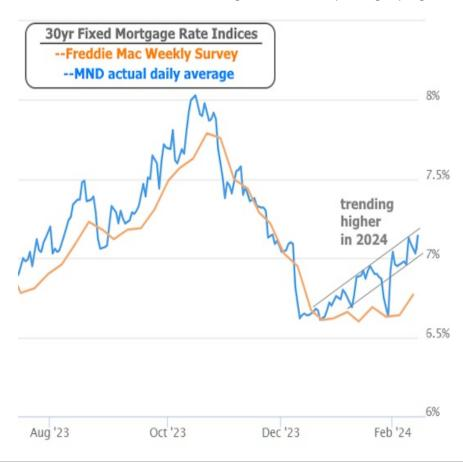
		Value	Change
Mortgage Apps	May 15	198.1	+0.51%
Building Permits	Mar	1.46M	-3.95%
Housing Starts	Mar	1.32M	-13.15%
New Home Sales	Mar	693K	+4.68%
Pending Home Sales	Feb	75.6	+1.75%
Existing Home Sales	Feb	3.97M	-0.75%
Builder Confidence	Mar	51	+6.25%

© 2024 MBS Live, LLC. - This newsletter is a service of MarketNewsletters.com.

The interest rates provided in this newsletter are national averages from independent data sources. Rate/APR terms may differ from those listed above based on the creditworthiness of the borrower. All information provided "as is" for informational purposes only, not intended for trading purposes or financial advice.



Volatility aside, this was the biggest spike in 2 years to the highest levels in nearly as long. Thankfully, the market still isn't willing to move nearly as much for PPI, so the damage was not nearly as big as the CPI reaction in terms of upward rate movement. Nonetheless, it was enough to take rates up to slightly higher 2-month highs and keep the 2024 uptrend intact.



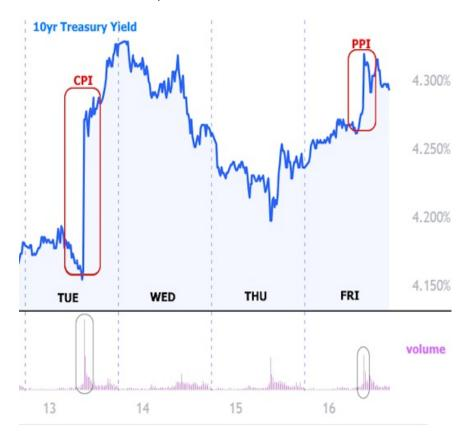
© 2024 MBS Live, LLC. - This newsletter is a service of MarketNewsletters.com.

The interest rates provided in this newsletter are national averages from independent data sources. Rate/APR terms may differ from those listed above based on the creditworthiness of the borrower. All information provided "as is" for informational purposes only, not intended for trading purposes or financial advice.

Read or subscribe to my newsletter online at: http://mortgageratesweekly.com/scottkepler

(Curious why the two lines are so far apart in the chart above? See our coverage of this phenomenon in last week's newsletter)

To be clear, the 2024 uptrend in rates would have been intact with or without PPI. It didn't move the needle enough to make things much worse and it certainly could not have moved the needle very far in the opposite direction. We can see the bond market's relative reaction to each report by looking at minute-by-minute trading in 10yr Treasuries. Both the movement and the volume tell the story.



If PPI is guilty of anything, it's the crime of contributing to a delay in a rate reckoning. Part of the reason the market was willing to recover a good portion of the post-CPI losses was the notion that it could end up being an outlier--a small splash in a sea of data that generally confirmed inflation was heading the right direction.

With both reports on the same page, market participants have to wonder if inflation is truly on the right path. Many Fed officials have reminded us not to focus too much on one bad month of inflation data, but that's not exactly the point. The point is that IF this week's CPI and PPI had been slightly better than expected as opposed to worse, the Fed would be that much closer to having the confidence needed to consider rate cuts in March, especially if the March CPI report ends up in lower.

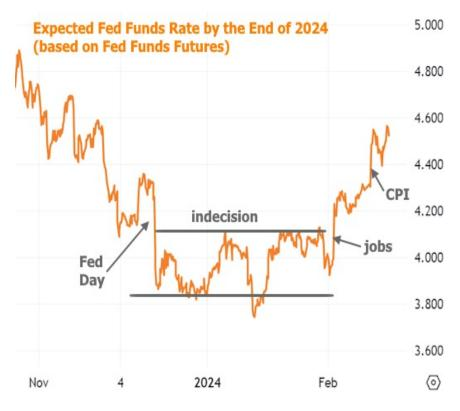
As it stands, this week's data was somewhat of a reset that delays such realizations for the Fed. Even if the CPI drops sharply in March, this week's report will make them think twice about declaring victory.

In addition to competing inflation narratives, there's also the rest of the economy to consider. We don't have to go back more than 2 weeks to see the other massively important economic report (the big jobs report) showing job creation surging much faster than expected. Like CPI, this could also prove to be an outlier, but not one that would be forgotten in one short month. The jobs report and CPI singlehandedly pushed 2024's Fed rate expectations up and out of a low, sideways range. It will take some time and convincing to undo that damage.

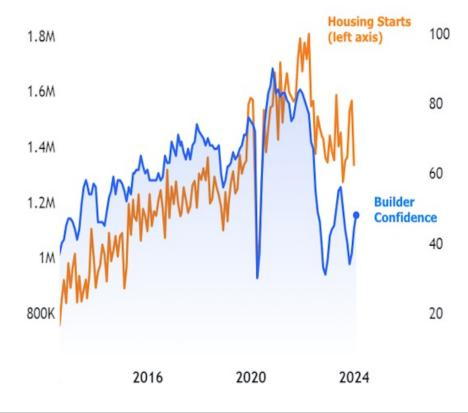
© 2024 MBS Live, LLC. - This newsletter is a service of MarketNewsletters.com.

The interest rates provided in this newsletter are national averages from independent data sources. Rate/APR terms may differ from those listed above based on the creditworthiness of the borrower. All information provided "as is" for informational purposes only, not intended for trading purposes or financial advice.

Read or subscribe to my newsletter online at: http://mortgageratesweekly.com/scottkepler



In housing-specific news, this week was a mixed bag with new residential construction falling well short of forecasts. The headline Housing Starts metric stood at 1.33 million for January after hitting 1.56 million in December. Despite that drop, homebuilders were in better spirits according to the Housing Market Index published by the National Association of Homebuilders (NAHB). Perhaps the divergence can be reconciled by considering that builder sentiment had been extremely low while housing starts have been declining at a far more measured pace.



© 2024 MBS Live, LLC. - This newsletter is a service of MarketNewsletters.com.

The interest rates provided in this newsletter are national averages from independent data sources. Rate/APR terms may differ from those listed above based on the creditworthiness of the borrower. All information provided "as is" for informational purposes only, not intended for trading purposes or financial advice.

Read or subscribe to my newsletter online at: http://mortgageratesweekly.com/scottkepler

Markets are closed on Monday next week for Presidents Day. The most noteworthy calendar event is the release of Minutes from the most recent Fed meeting. This is not a new policy or rate announcement--just a more detailed account of the conversation at the last meeting. In addition multiple Fed speakers will hit the wires throughout the week, potentially helping refine the approach to the next round of jobs/inflation data.

Subscribe to my newsletter online at: http://mortgageratesweekly.com/scottkepler

#### **Recent Economic Data**

Tuesday, Feb 13         8:30AM       Jan m/m Headline CPI (%)       0.3%       0.2%         8:30AM       Jan y/y CORE CPI (%)       3.9%       3.7%         8:30AM       Jan y/y Headline CPI (%)       3.1%       2.9%         8:30AM       Jan m/m CORE CPI (%)       0.4%       0.3%         Wednesday, Feb 14         7:00AM       Feb/09 MBA Purchase Index       149.6         7:00AM       Feb/09 MBA Refi Index       489.6         Thursday, Feb 15         8:30AM       Feb/10 Jobless Claims (k)       212K       220K         8:30AM       Jan Import prices mm (%)       0.8%       0%         8:30AM       Feb Philly Fed Business Index       5.2       -8	
8:30AM       Jan y/y CORE CPI (%)       3.9%       3.7%         8:30AM       Jan y/y Headline CPI (%)       3.1%       2.9%         8:30AM       Jan m/m CORE CPI (%)       0.4%       0.3%         Wednesday, Feb 14         7:00AM       Feb/09 MBA Purchase Index       149.6         7:00AM       Feb/09 MBA Refi Index       489.6         Thursday, Feb 15         8:30AM       Feb/10 Jobless Claims (k)       212K       220K         8:30AM       Jan Import prices mm (%)       0.8%       0%	
8:30AM       Jan y/y Headline CPI (%)       3.1%       2.9%         8:30AM       Jan m/m CORE CPI (%)       0.4%       0.3%         Wednesday, Feb 14         7:00AM       Feb/09 MBA Purchase Index       149.6         7:00AM       Feb/09 MBA Refi Index       489.6         Thursday, Feb 15         8:30AM       Feb/10 Jobless Claims (k)       212K       220K         8:30AM       Jan Import prices mm (%)       0.8%       0%	0.2%
8:30AM       Jan m/m CORE CPI (%)       0.4%       0.3%         Wednesday, Feb 14         7:00AM       Feb/09 MBA Purchase Index       149.6         7:00AM       Feb/09 MBA Refi Index       489.6         Thursday, Feb 15         8:30AM       Feb/10 Jobless Claims (k)       212K       220K         8:30AM       Jan Import prices mm (%)       0.8%       0%	3.9%
Wednesday, Feb 14         7:00AM       Feb/09 MBA Purchase Index       149.6         7:00AM       Feb/09 MBA Refi Index       489.6         Thursday, Feb 15         8:30AM       Feb/10 Jobless Claims (k)       212K       220K         8:30AM       Jan Import prices mm (%)       0.8%       0%	3.4%
7:00AM Feb/09 MBA Purchase Index 149.6 7:00AM Feb/09 MBA Refi Index 489.6  Thursday, Feb 15 8:30AM Feb/10 Jobless Claims (k) 212K 220K 8:30AM Jan Import prices mm (%) 0.8% 0%	0.3%
7:00AM       Feb/09 MBA Refi Index       489.6         Thursday, Feb 15         8:30AM       Feb/10 Jobless Claims (k)       212K       220K         8:30AM       Jan Import prices mm (%)       0.8%       0%	
Thursday, Feb 15         8:30AM Feb/10 Jobless Claims (k)       212K       220K         8:30AM Jan Import prices mm (%)       0.8%       0%	153.5
8:30AM       Feb/10 Jobless Claims (k)       212K       220K         8:30AM       Jan Import prices mm (%)       0.8%       0%	500.2
8:30AM Jan Import prices mm (%) 0.8% 0%	
	218K
8:30AM Feb Philly Fed Business Index 5.2 -8	0%
	-10.6
8:30AM Jan Retail Sales (%) -0.8% -0.1%	0.6%
9:15AM Jan Industrial Production (%) -0.1% 0.3%	0.1%
10:00AM Feb NAHB housing market indx 48 46	44
Friday, Feb 16	
8:30AM Jan Housing starts number mm (ml) 1.331M 1.46M	1.46M
8:30AM Jan Building permits: number (ml) 1.47M 1.509M 1	.493M
8:30AM Jan Core Producer Prices MM (%) 0.5% 0.1%	-0.1%
8:30AM Jan Core Producer Prices YY (%) 2% 1.6%	1.8%
10:00AM Feb Consumer Sentiment (ip) 79.6 80	79
Wednesday, Feb 21	
2:00PM FOMC Minutes	
Thursday, Feb 22	
8:30AM Feb/17 Jobless Claims (k) 201K 218K	212K
9:45AM Feb S&P Global Services PMI 51.3 52	52.5
10:00AM Jan Existing home sales (ml) 4M 3.97M	3.78M

### **Event Importance:**

No Stars = Insignificant
Low
Moderate
Important
Very Important

## We're here to help with all home mortgage needs.

With over 20 years of mortgage industry experience, Scott Kepler has helped thousands of families to purchase or refinance their homes. As a Mortgage Lender, Scott and his team are able to give families access to a variety of home loan options; after all, no two situations are the same.

Give Scott and his team a call today for a Free Mortgage Check-Up or Purchase Home Loan Pre-Qualification.

Offering financing for:

First Time Home Buyer

Conventional (Fannie Mae/Freddie Mac)

FHA

VA

**USDA** 

Jumbo

Reverse

Renovation

Self Employed

Home Equity Loans/Lines of Credit

Credit Challenged / Alt-A

Investor or Second Home

Hard Money

Small Commercial

**Scott Kepler** 

